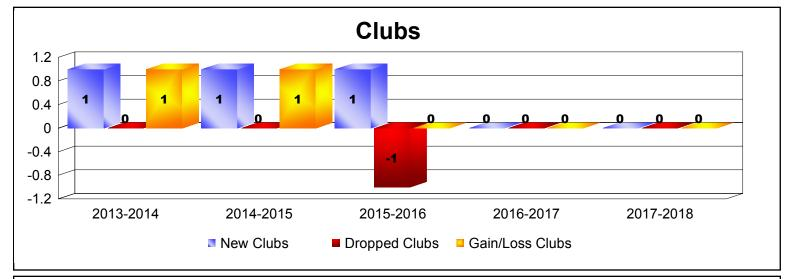
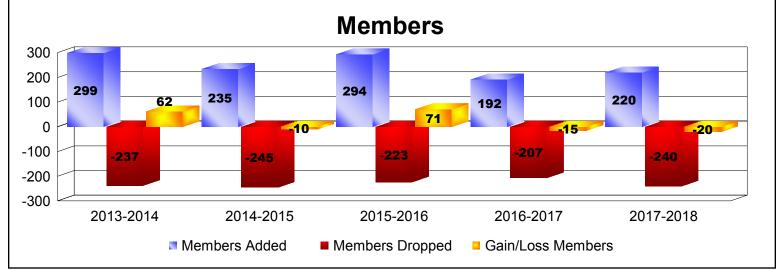
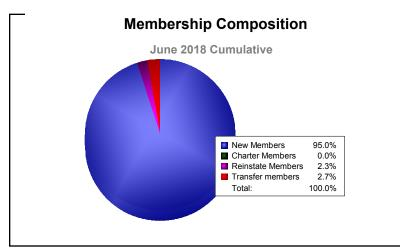
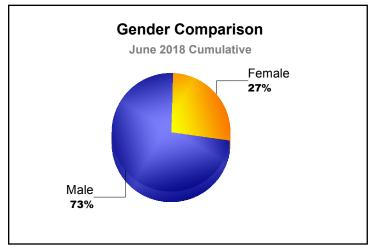
District 27 D1 As of June 2018 Cumulative

Year	New Clubs	Dropped Clubs	Gain/ Loss Clubs	New Members	Charter Members	Reinstate Members	Transfer Members	Total Member Added	Total Members Dropped	Gain/ Loss Members
2013-2014	1	0	1	242	29	16	12	299	-237	62
2014-2015	1	0	1	190	34	5	6	235	-245	-10
2015-2016	1	-1	0	254	20	7	13	294	-223	71
2016-2017	0	0	0	180	0	7	5	192	-207	-15
2017-2018	0	0	0	209	0	5	6	220	-240	-20
Average	1	0	0	215	17	8	8	248	-230	18









MBR0065 Page 1 of 1 8/27/2018 9:21:27AM